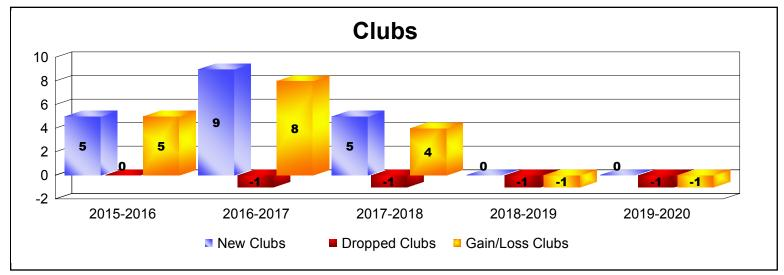
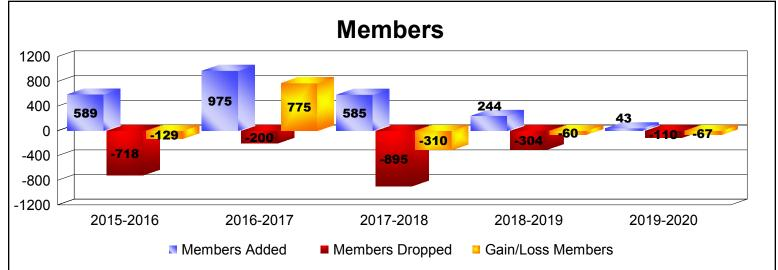
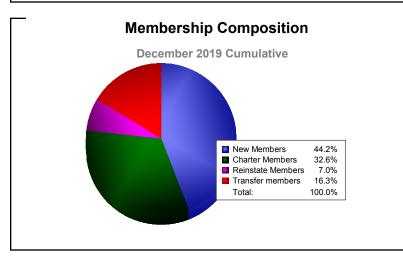
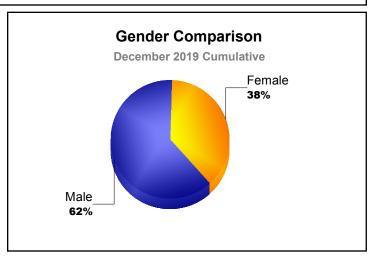
District 388 As of December 2019 Cumulative

Year	New Clubs	Dropped Clubs	Gain/ Loss Clubs	New Members	Charter Members	Reinstate Members	Transfer Members	Total Member Added	Total Members Dropped	Gain/ Loss Members
2015-2016	5	0	5	400	163	11	15	589	-718	-129
2016-2017	9	-1	8	593	373	5	4	975	-200	775
2017-2018	5	-1	4	395	168	8	14	585	-895	-310
2018-2019	0	-1	-1	225	5	4	10	244	-304	-60
2019-2020	0	-1	-1	19	14	3	7	43	-110	-67
Average	4	-1	3	326	145	6	10	487	-445	42





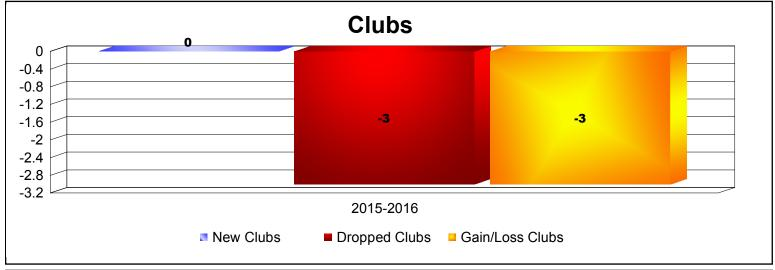


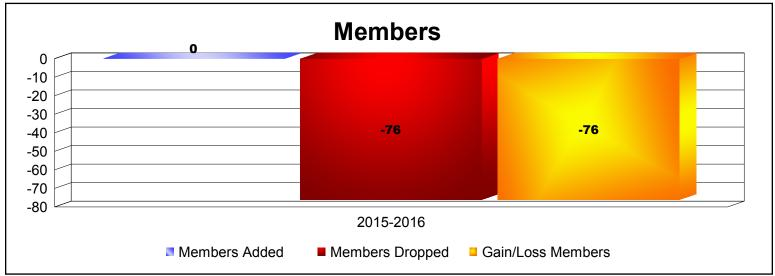


MBR0065 Page 1 of 2 1/6/2020 4:34:06AM

District 388 As of December 2019 Cumulative

Year	New Clubs	Dropped Clubs	Gain/ Loss Clubs	New Members	Charter Members	Reinstate Members	Transfer Members	Total Member Added	Total Members Dropped	Gain/ Loss Members
2015-2016	0	-3	-3	0	0	0	0	0	-76	-76
Average	0	-3	-3	0	0	0	0	0	-76	-76









MBR0065 Page 2 of 2 1/6/2020 4:34:06AM